

>>

Wing-D-3011, 3rd Floor, Akshar Business Park, Plot No. 03, Sector - 25, Vashi, **Navi Mumbai** - 400 703, India

T: 4074 6666 / 4074 6600 E: mumbai@shreejitransport.com

10th November, 2023

BSE Limited

Phiroze Jeejeebhoy Towers Dalal Street, Mumbai – 400001

Scrip Code: 540738

Sub: Investor Presentation for the quarter and half year ended 30th September, 2023

Dear Sir/ Madam,

Pursuant to Regulation 30 of the SEBI (Listing Obligations and Disclosure Requirements) Regulations, 2015, we are enclosing herewith Investor Presentation for the quarter and half year ended 30th September, 2023.

Kindly take the same on records.

Thanking you,

Yours faithfully, For Shreeji Translogistics Limited

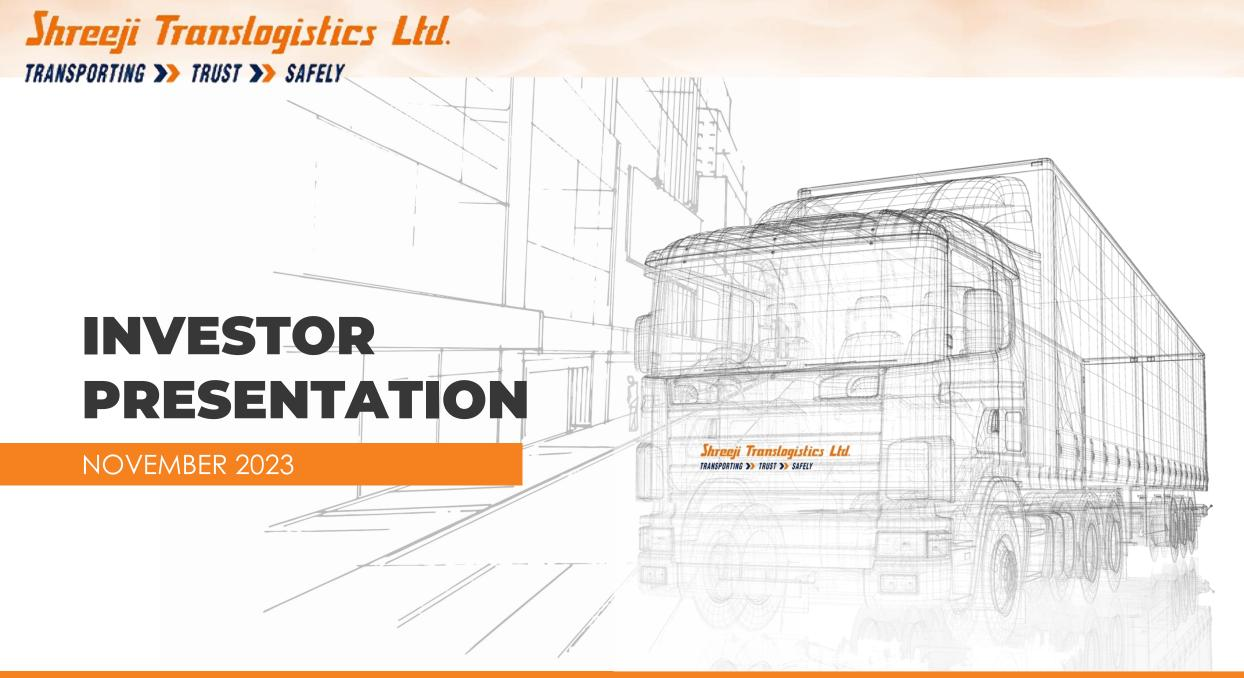
Himani Dave Company Secretary & Compliance Officer











SAFE HARBOUR

Certain statements in this document can be forward-looking statements. Such forward-looking statements are subject to certain risks and uncertainties like government actions, local, political, or economic developments, technological risks, and many other factors that could cause our actual results to differ materially from those contemplated by the relevant forward-looking statements.

Shreeji Translogistics Limited ("STL" or "The company") will not be in any way responsible for any action taken based on such statements and undertakes no obligation to publicly update these forward-looking statements to reflect subsequent events or circumstances


VISION & MISSION

VISION

To be a leader in the supply chain industry, providing reliable world class supply chain solutions and become the most valuable organization for all stakeholders

MISSION

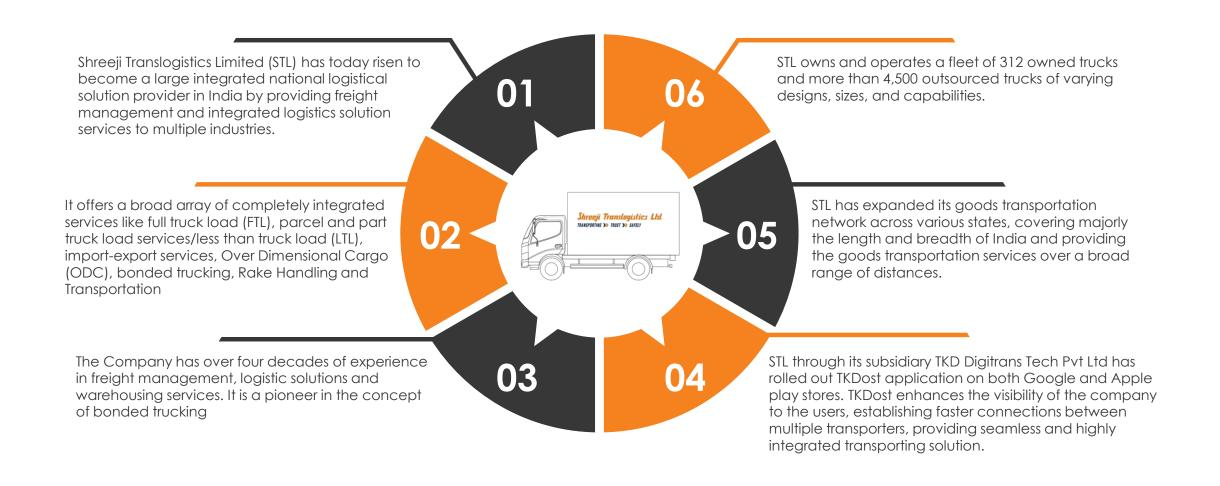
- To earn trust and respect from our stakeholders and society at large
- To offer cost effective and reliable services and solutions
- To have a motivated team in a conducive work environment
- To be a technology driven logistics company
- To serve customers with superior supply chain solutions



KEY CONSOLIDATED HIGHLIGHTS - H1 FY24



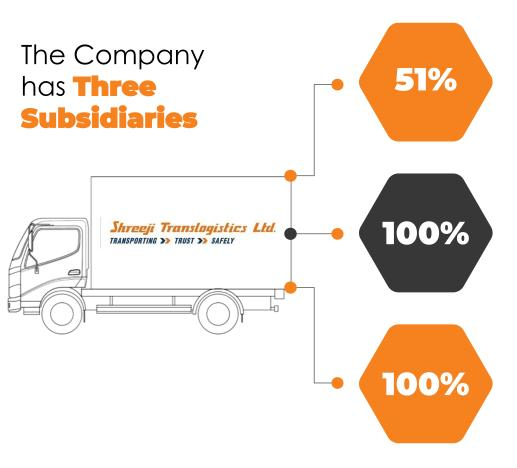
COMPANY OVERVIEW



SHREEJI AT GLANCE



CORPORATE STRUCTURE



TKD Digitrans Tech Pvt Ltd TkD

TKD Digitrans Tech Pvt Ltd has an app named TKDost on Google Play Store and Apple store which acts as a bridge between Transporters, Truck Owners and Agents and helps in arranging loads/ vehicles from anywhere in India which will be effective in the upcoming quarters. Its active users has grown from 2,000 in FY20 to 8,500 in H1 FY24

STL Transworld Pvt Ltd.

STL Transworld Pvt Ltd. operates GTA business on hire purchase basis

Mihani Trading Pvt Ltd

Mihani Trading Pvt Ltd undertakes Opportunity based trading activities

FROM THE CHAIRMAN'S DESK

44

With immense gratitude and pride, I address you reflecting on my extraordinary voyage spanning more than four decades within this distinguished organization, Shreeji Translogistics Limited (STL).

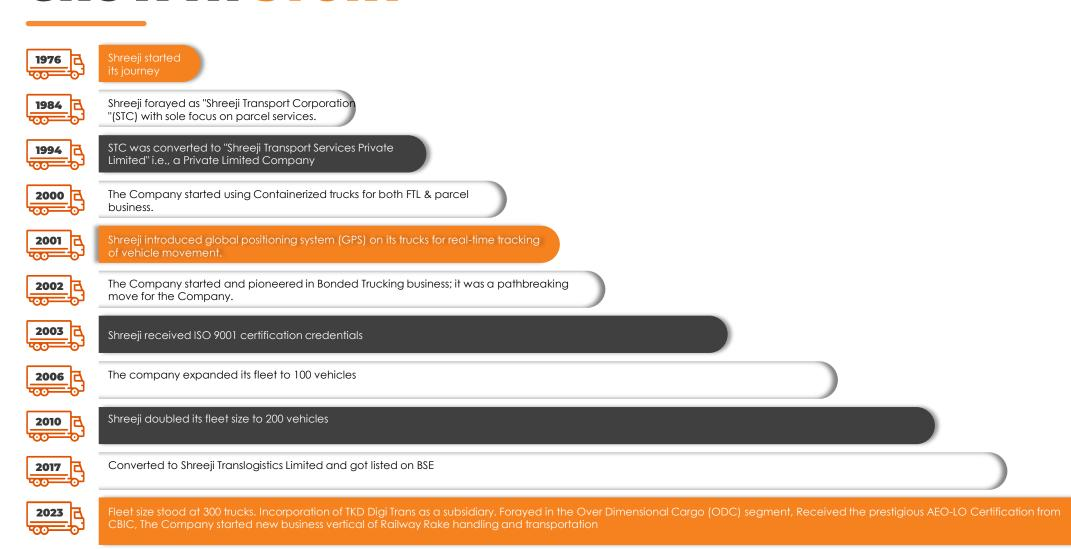
It is our firm commitment to our vision and mission, and our unwavering focus that has led us to the remarkable growth we witnessed in FY23 and also in H1 FY24. This commitment is exemplified by the successful onboarding of new clients, the establishment of new branches, and our ongoing endeavours to enhance the safety and quality of our fleets. Additionally, we have diversified our portfolio by entering into the field of Rake handling & transportation service which will facilitate high volume business opportunities in India. This will be accomplished on the back of private & public capex, and substantial government investment in infrastructure.

On the financial performance front, I am delighted to share with you that our Revenue from operations increased to ₹ 1262.61 MN in H1 FY24 from ₹ 944.56 MN in H1 FY23 showing a remarkable growth of 33.67%. Furthermore, Profit also grew from ₹ 55.09 MN in H1 FY23 to ₹ 89.41 MN in H1 FY24.

Talking about the Industry, the Government's focus on the development of the logistics sector through initiatives like Make in India, Atmanirbhar Bharat, Vocal for Local, Digital India, National Logistics Policy, Bharat Mala Road Network opens up vast opportunities for investments, business growth, and development. As India's logistics market continues to expand at a rapid pace, with a projected value of USD 330 billion by 2025 compared to USD ~250 billion in 2022, we find ourselves well-positioned to capitalize on this growth.

I would like to express my sincere appreciation to our dedicated employees at all levels for their wholehearted dedication and tireless efforts, our valued stakeholders for your continued invaluable support and association with STL and we humbly seek your continued support as we forge ahead into the future."

GROWTH STORY



OUR LEADERSHIP POOL



Mr. Bipin C. Shah

Chairman & Wholetime Director -Group Head



Mr. Mukesh M. Shah

Wholetime Director -Administration & Business Head -Parcel & Part Load



Mr. Narendra C. Shah

Wholetime Director – Operations & Business Head – Shipping Line Container Movement.



Mr. Mahendra C. Shah

Wholetime Director – Marketing & Business Head -Full Truck Load



Mr. Rajnikant C. Shah

Wholetime Director – Finance, Accounts & IT



Mr. Rupesh M. Shah

Wholetime Director – Business Development & Business Head – Bonded Trucking

OUR GEOGRAPHICAL PRESENCE



Registered Head Office

Mumbai



Regional Office

Bangalore & Chennai

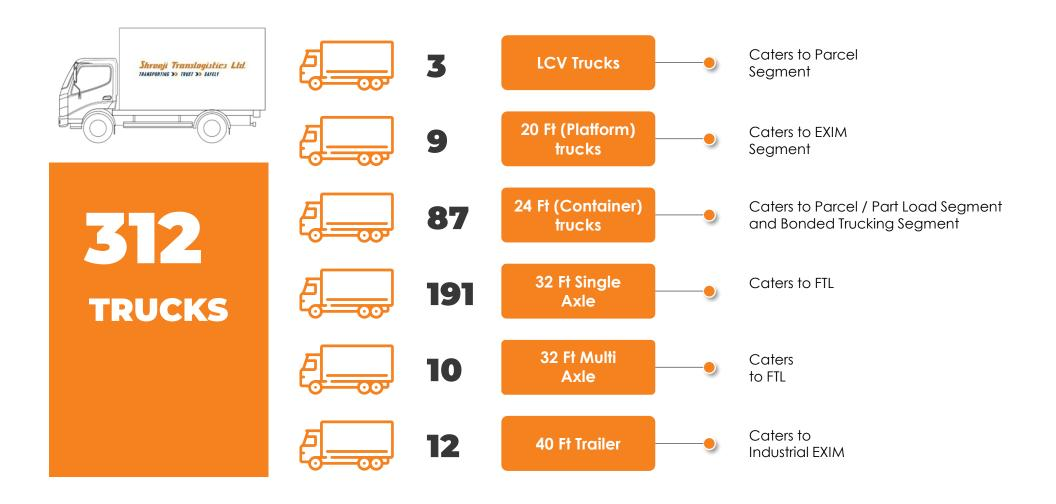


Branches

Ahmedabad | Baroda | Bhopal | Bhubaneswar | Chhattisgarh | Coimbatore | Delhi | Goa | Gandhidham | Hosur | Hubli | Hyderabad | Indore | Jharkhand | Kochi | Kolkata | Kandla | Kolhapur | Madurai | Mundra | Mysore | Pune | Rohtak | Shimoga | Surat | Tirupati | Tuticorin | Vapi | Vizag



FLEET SIZE



SERVICE OFFERINGS

FULL TRUCK LOAD

STL's Full Truck Load (FTL) segment forms the core of Logistical Supply Chain Solution. Clients can rent or lease out the entire vehicle to transport goods across India. The vehicle choices include – Pickup, Canter, Full Body, Half Body, Containers, Platforms and Trailors. The fleet size ranges from 5 ft to 70 ft. Additionally, the company helps to ensure that clients receive the best, most cost-effective service options

- Company is operating in over 650 routes across India
- Leasing of FTLs to clients on monthly basis from any of their locations across India.
- All fleets are under AMC with the OEM's thus enabling better maintenance and lesser breakdowns
- Company covers more than 2,70,00,000 kms every year 39,500 trips every year
- Company owned vehicles cover more than 1,68,00,000 kms per year

OVER DIMENSIONAL CARGO (ODC)

- ODC is a cargo that extends beyond the normal loading deck of a cargo in order to deliver oversized goods and it is a specialized service having good yields. ODC services will allow STL to carry heavy cargo materials for transportation
- STL has hired experienced staff, having an expertise of over 20 years in the ODC segment in transport industry for better accuracy and meeting client requirements.

EXIM

STL provide vehicles to connect the 'Linehaul' Ocean and Rail segments of Containerized Freight Movement. Company has services for both types of container loads catering to Import and Export segments. These are specialized trucks running between ocean ports, rail terminals, ICD's & CFS. Containers are normally 20 feet and 40 feet in length. This is majorly serviced by hired fleets

On an average STL moves more than 6,000 container loads per annum for stuffing and destuffing of Cargo.

PARCEL / PART LOAD

Company's Parcel & Part Load or the Less than Truck Load (LTL) Transport option helps medium and small businesses and individuals to use the services.

- Company provides Door-to-Door Delivery of Parcels.
- Retail cross docking for major Customers in Retail, Electronics and similar Industries for cost effective and time efficient movement of goods

Company runs a Daily Direct parcel service:

- From: Mumbai, Vapi, Surat, Ahmedabad and Indore.
- To: Bangalore, Mysore and Chennai

Company's parcel and part load service works as per the "Hub & Spoke" arrangement where the entire load is transported to the central warehouse (HUB) and then further distributed to specific locations which enables faster freight movement.

SERVICE OFFERINGS

BONDED TRUCKING

The Company is the pioneer in Custom Bonded trucking which it started in 2002. This path breaking solution is provided to customs notified air cargo complexes in airports across India. This move was appreciated by the airline industry when it was introduced and consequently STL is serving multiple airlines by providing these services.

KEY BENEFITS OF BONDED TRUCKING

- Airlines become 'online carriers' without landing their flights.
- Expands operation to destination with no flights
- Hazardous cargo can be carried
- Enables transport of odd sized cargo

3PL & WAREHOUSING

The Company provides 3PL and Warehousing services in and around Mumbai, Bangalore & Chennai. These services can be provided at other locations based on client requirement and project feasibility.

FEATURES OF WAREHOUSING

- Clean and dry segregated areas of storage
- Controlled by ERP systems that maintain real time inventory status and generate MIS reports.
- Warehouses are linked to all offices
- Cargo handled by Modern material handling equipment operated by Skilled Manpower.
- FIFO (First in First out) system which enables the customer to ensure circulation and distribution of goods in accordance with Expiry Date.
- Protected and monitored by CCTV's and professional Guards
- Regular compliance trainings and fire safety drills conducted at warehouse to prepare staff for emergencies

RAILWAY RAKE HANDLING AND TRANSPORTATION

- In this segment, We do off loading of steel materials from rail wagon through cranes and seamlessly transitioning them onto trailers for last mile delivery for our valued clients on PAN India Basis which is a critical link in steel supply chain.
- Achieving Cost Efficiency for Customers through Multi-Modal Transportation by smoothly Combining Rail and Road Networks.
- With substantial government investments in logistics and connectivity, exemplified by initiatives like the MMLP (Multi-Modal Logistics Park), India's rapidly expanding network of roads, railways, and ports is laying the foundation for a prosperous business ecosystem.
- It helps in facilitating ease of business and improving connectivity through its efficiency.

COMPANY'S USP

BONDED TRUCK DIVISION

- Company is a Pioneer & market leader in Bonded trucking business
- Company has agreement / contracts with international airlines.
- Custom approved licence for bonded trucking

EXIM

- Handling export and import containers with time bound service.
- Expertise in solar projects, doing business with top companies

FTL

- · Company owns the fleets.
- Direct agreement with top Indian and Multinational companies.
- Own Offices in major metros and cities.

PARCEL

- Company has expertise in handling textiles, readymade goods and industrial items.
- Door-to-Door delivery of consignment since 1983
- Company is using Hub and Spoke model.

Other USP's



- The trucks are constructed of Special Steel named Domex Steel, which is four times stronger than the regular steel, resulting in improved cargo safety.
- Further, Domex steel is more corrosion-resistant and hence enhances overall life of the trucks.
- STL's owned trucks are maintained by AMC's by OEM thereby enhancing overall service and repair quality. This leads to better performance of the trucks resulting in lower consumption of fuel and lesser carbon footprints.
- Company has put in place digital locks across its own fleet.
- Developing expertise in specialized logistics services like project logistics and ODC.

KEY CLIENTS

FTL PARCEL IMPORT - EXPORT BONDED









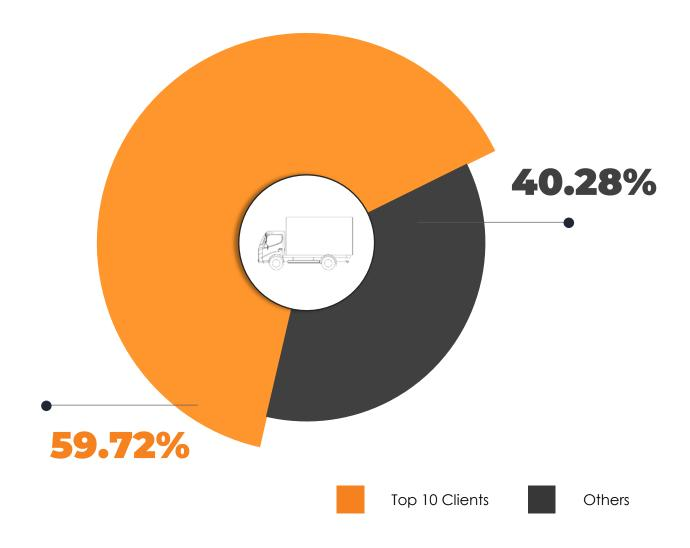
and many more...

DIVERSIFIED REVENUE MIX

REVENUE DIVERSIFICATION FOR H1 FY24

The company's revenue mix is strategically diversified across multiple clients, mitigating its reliance on handful of patrons.

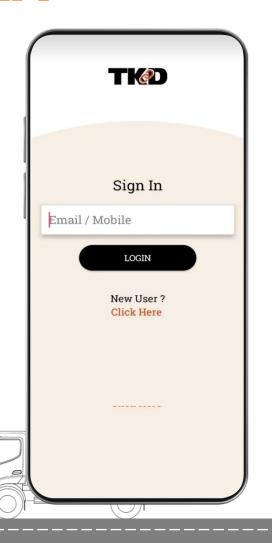
This strategic approach ensures a more stable and secure revenue stream for STL



TKDOST - DIGITAL FREIGHT PLATFORM

TKDost is a cutting-edge digital logistics platform that seeks to optimize freight booking and management within the logistics industry. With an intuitive interface and array of comprehensive features, the platform empowers transporters, truck owners, and agents to seamlessly connect with each other allowing them to efficiently handle their shipping needs, and track status, thus significantly boosting operational efficiency.





PROACTIVE APPROACH TO MITIGATE COMMON INDUSTRY RISKS

01

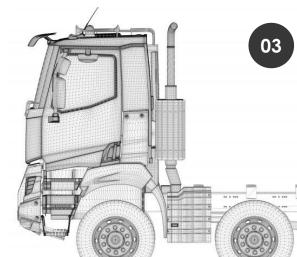
DRIVER RELATED RISK

On an average 10 to 12% of Indian fleet remain idle due to driver scarcity. STL was faced with similar issue. In order to overcome this, STL started an incentive program under the name and style of "Paiya Gumao Paisa Kamao". STL was able to successfully implement the program owing to which STL's idle fleet has become zero/negligible. The incentive is provided on per KM basis, so more the KMs driven by drivers, more they are benefited and thereby increasing overall fleet utilisation.

02

CUSTOMER RELATED RISK

Company provides containerized trucks which reduces spoilage, pilferage and damages while goods are in transit.



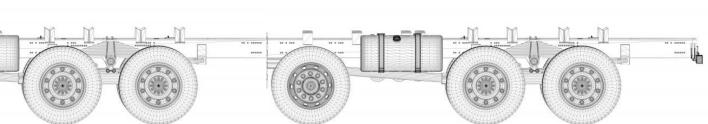
IN-TRANSIT RISK

In order to minimize risks of dissatisfied customer, the Company is providing extensive training to even its frontline workers who have limited literacy to address any last mile customer requirements.

04

THEFT RELATED RISK

In order to enhance the safety and security of intransit cargo, and reducing the risk of theft, the company has installed digital locks on its fleets that are highly advanced and cannot be broken into. It can only be opened by the driver via the OTP which when received from the authorised personnel.



FINANCIAL STATEMENT HIGHLIGHTS CONSOLIDATED INCOME STATEMENT

FINANCIAL STATEMENT HIGHLIGHTS

Q2 FY23 v/s Q2 FY24

Revenue from operations:

Revenue from operations increased by 32.99% from Rs. 492.12 Mn. in Q2 FY23 to Rs. 654.48 Mn. in Q2 FY24 majorly led by increased customer base, expansion to new regions, and addition of new service lines.

EBITDA & EBITDA Margins:

EBITDA increased by 43.06% from Rs. 57.42 Mn. in Q2 FY23 to Rs. 82.14 Mn. in Q2 FY24. This significant growth is attributed to increase in scale of operations and efficient utilization of fleets. EBITDA margins surged by 88 bps from 11.67% in Q2 FY23 to 12.55% in Q2 FY24

PAT & PAT Margins:

PAT increased by 67.03% from Rs. 29.03 Mn. in Q2 FY23 to Rs. 48.49 Mn. in Q2 FY24 and PAT Margins increased drastically by 150 bps from 5.9% in Q2 FY23 to 7.41% in Q2 FY24

Particulars (Rs. Mn)	Q2 FY24	Q2 FY23	YoY%	Q1 FY24	QoQ%
Revenue from Operations	654.48	492.12	32.99%	608.13	7.62%
Other Income	22.67	5.51		4.27	
Total Revenue	677.16	497.63		612.40	
Total Expenses excluding Depreciation, Amortization & Finance Cost	595.02	440.22		541.88	
EBITDA	82.14	57.42	43.06%	70.52	16.47%
EBITDA Margin (%)	12.55%	11.67%	88bps	11.60%	95bps
Depreciation & Amortization	9.69	8.21		7.55	
Finance Cost	11.25	9.04		10.28	
PBT	61.20	40.17		52.69	
Tax	12.71	11.14		11.76	
PAT	48.49	29.03	67.03%	40.93	18.46%
PAT Margin %	7.41%	5.90%	150bps	6.73%	68bps
Other comprehensive profit / loss	0.02	-0.15		-0.84	
Net PAT	48.51	28.88		40.09	
Diluted EPS	0.93	0.55		0.77	

FINANCIAL STATEMENT HIGHLIGHTS CONSOLIDATED INCOME STATEMENT

FINANCIAL STATEMENT HIGHLIGHTS

H1 FY23 v/s H1 FY24

Revenue from operations:

Revenue from operations increased by 33.67% from Rs. 944.56 Mn. in H1 FY23 to Rs. 1262.61 Mn. in H1 FY24 majorly led by increased customer base, expansion to new regions, and addition of new service lines.

EBITDA & EBITDA Margins:

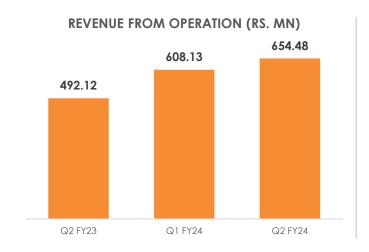
EBITDA increased by 36.49% from Rs. 111.85 Mn. in H1 FY23 to Rs. 152.66 Mn. in H1 FY24. This significant growth is attributed to increase in scale of operations and efficient utilization of fleets. EBITDA margins surged by 25 bps from 11.84% in H1 FY23 to 12.09% in H1 FY24

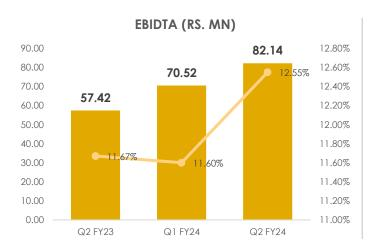
PAT & PAT Margins:

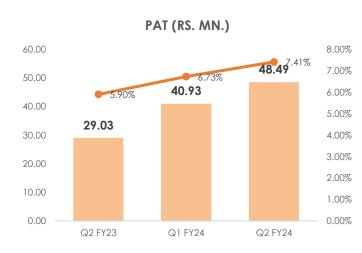
PAT increased by 62.29% from Rs. 55.09 Mn. in H1 FY23 to Rs. 89.41 Mn. in H1 FY24 and PAT Margins increased drastically by 125 bps from 5.83% in H1 FY23 to 7.08% in H1 FY24

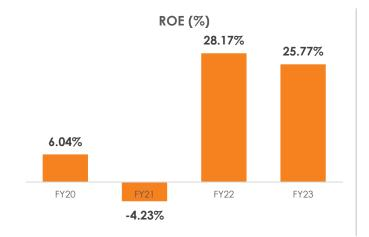
		YoY%
1262.61	944.56	33.67%
26.95	7.76	
1,289.56	952.32	
1136.90	840.47	
152.66	111.85	36.49%
12.09%	11.84%	25bps
17.24	16.28	
21.53	18.44	
113.89	77.13	
24.48	22.03	
89.41	55.09	62.29%
7.08%	5.83%	125bps
-0.82	0.49	
88.60	55.59	
1.7	1.06	
	26.95 1,289.56 1136.90 152.66 12.09% 17.24 21.53 113.89 24.48 89.41 7.08% -0.82 88.60	26.95 7.76 1,289.56 952.32 1136.90 840.47 152.66 111.85 12.09% 11.84% 17.24 16.28 21.53 18.44 113.89 77.13 24.48 22.03 89.41 55.09 7.08% 5.83% -0.82 0.49 88.60 55.59

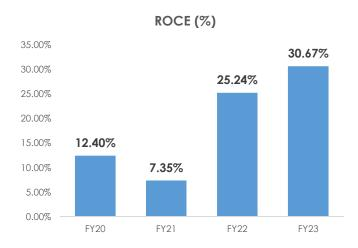
FINANCIAL SNAPSHOT

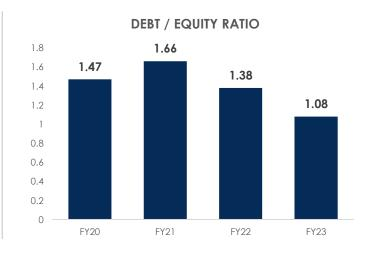




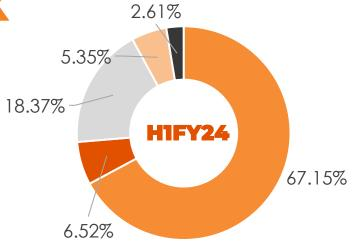


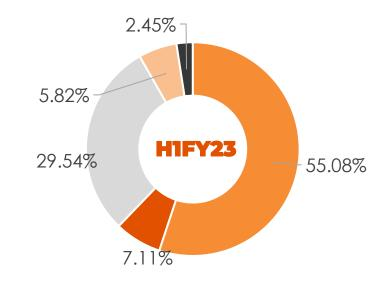






REVENUE MIX



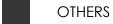


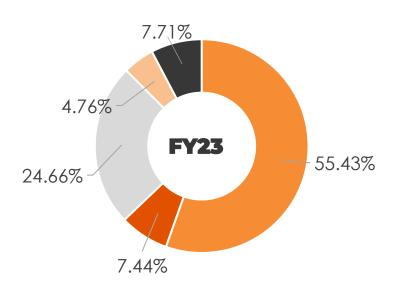


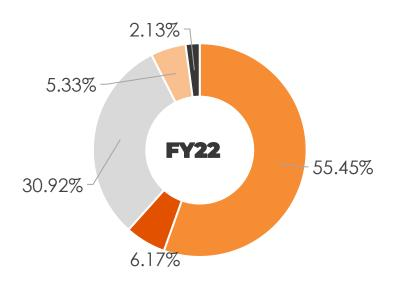






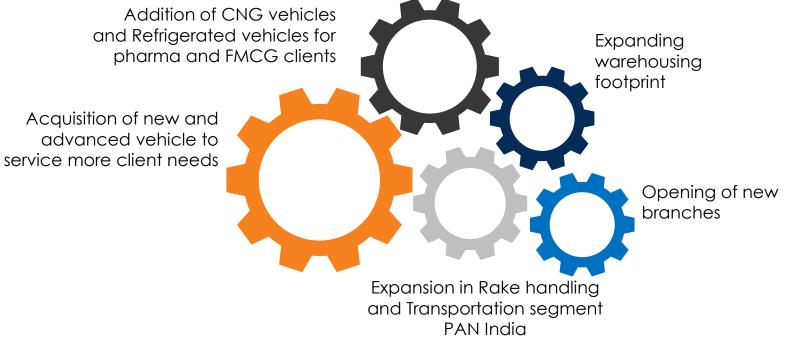






FUTURE STRATEGIES





AWARDS & CERTIFICATIONS

YEAR	AWARD ISSUED BY	CATEGORY
2023	Cargo Nxt - Excellence in Logistics Industry	Best Custom Bonded Trucking Company
2023	ACE-Northern India Air Cargo Conclave & Awards	Custom Bonded Truck Operater of the year
2023	India Cargo Awards	Premium Bonded Trucking Operator
2023	Apollo (CV)	Large Fleet Operator of the Year
2022	South-East Air Cargo Conclave & Awards 2022	Custom Bonded Trucking Operator of the Year
2022	Indian Oil Corporation Limited	Esteemed Platinum Customer
2022	TV9 Leaders of Road Transport Awards	Company of the year- south
2022	Cipla	Beyond the Call Duty
2022	India Cargo Awards	Premier Bonded Trucking
2019	India Cargo Awards	Best Custom Bonded Trucking Operator
2019	ACE – South-East Air Cargo Conclave & Awards	Custom Bonded Truck Operater of the year
2018	IKEA – Transport Logistics Service Area South Asia	Best Land Carrier – Performance, Vehicle Quality, Communication, Agility, Account Management
2018	ACE – South-East Air Cargo Conclave & Awards	Custom Bonded Truck Operater of the year
2018	India Cargo Awards	Leading Bonded Trucking Operator
2017	India Cargo Awards	Leading Bonded Trucking Operator - North & East Region
2017	India Cargo Awards	Premier Bonded Trucking Operator - West & South Region
2015	Apollo CV Award	Fleet Operater of the year - Niche Application
2015	South-East Cargo & Logistics Award	Custom Bonded Truck Operater of the year
2015	India Cargo Awards	Best Custom Bonded Trucking Award - West & South Region
2015	India Cargo Awards	Best Custom Bonded Trucking Award - North & East Region
2015	Samsung aElectronics	Best Performer
2015	Samsung Electronics	Top Performer
2013	Apollo CV Award	Best Practice Adapter of the year
2013	International Conference and Exhibition	Cargo Scope Award



















CSR AND OTHER ACTIVITIES

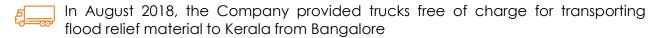


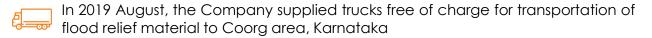


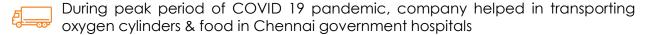




Shreeji Translogistics Ltd. actively contributes to the social and economic development of the communities in which the company operates. In doing so Shreeji builds a better, sustainable way of life for the weaker sections of society and raises the country's human development index. Shreeji has always considered sustainable development the keystone of business strategy.







During the first wave of Covid 19 pandemic, Company's branch at Chennai was able to manoeuvre Breakfast food packets for the Doctors and Para medicals staffs at four prestigious Government hospital for a fortnight

In August 2020, the company provided Education fund of INR 9 lakhs in Chennai

In June 2022, the Company provided education fund of around INR 4 Lakhs for a rural school in Mysore

In February 2023, the Company provided INR 3.5 Lakhs for the construction of hospital infrastructure, including beds, in Palghar

CAPITAL MARKET INFORMATION

SHAREHOLDING PATTERN

Particulars	October 2023
Promoter and Promoter Group	72.70%
Public	27.30%
Total	100%

MARKET INDICATORS

Issued Shares-	5,24,12,625
Share Price (08/11/2023)	65.79
Market Cap (₹ MN)	3448.23
52 Weeks High/Low	101.82/52.4

CORPORATE ACTIONS

